

UROLIFT First Line Treatment

The **UroLift®** System Treatment

A minimally invasive approach to treating BPH that lifts or holds the enlarged prostate tissue out of the way so it no longer blocks the urethra. There is no cutting, heating or removal of prostate tissue.

Pre-Treatment

- Immediate, visible result
- Rapid symptom relief
- No tissue removal or ablation
- Minimal downtime
- Preservation of sexual function

Post-Treatment



COLIFTRedefining BPH Treatment

11.9 Million Men in the U.S. are Treated for BPH/LUTS

Watchful Waiting 48%

5.7 Million

UR()LIFT°

is a new option for patients looking for an alternative to drugs or major surgery Drugs

51%

6.1 Million Patients

Surgery/Procedure

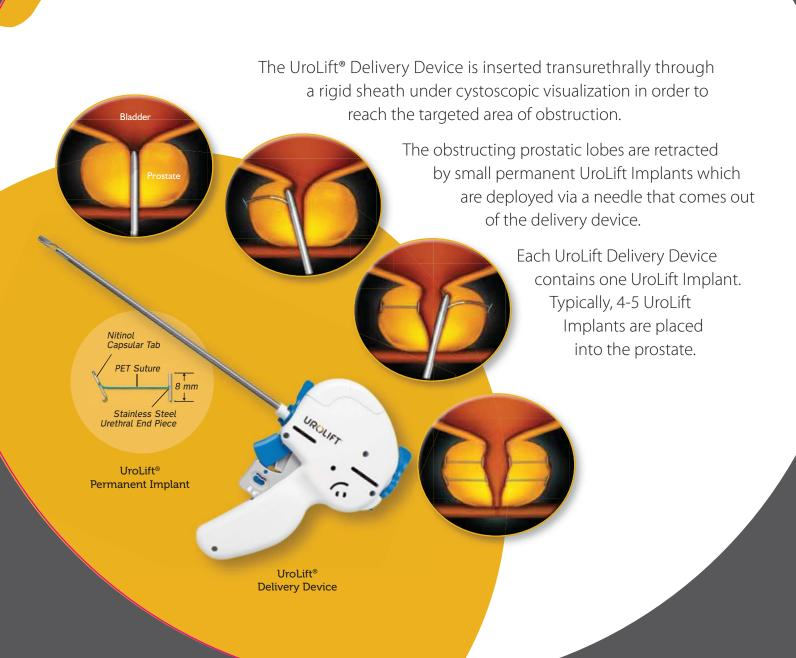
Yet Only **1%**Elect Surgery **142,000** Patients

Each Year, ~20% or 1.2 Million

discontinue drugs (inadequate relief, side effects, etc.)

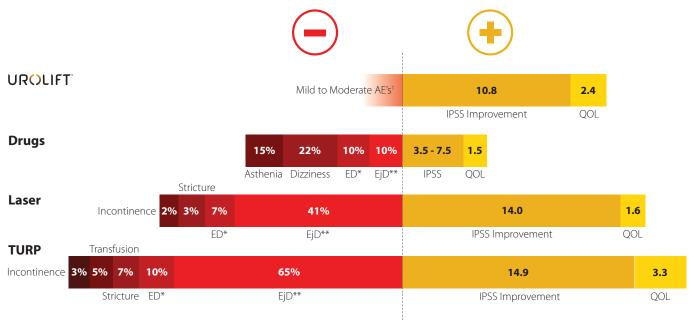
NeoTract US Market Model estimates for 2013 based on IMS Health Drug and Procedure data

URC)LIFT® Straightforward Approach



UR()LIFT°

Significant Improvement Without Significant Downsides



*ED – Erectile Dysfunction **EjD – Ejaculatory Dysfunction

Roehrborn, J Urology 2013; McNicholas, Eur Urology 2013; Chin, Urology 2012; EAU Guidelines 2011; AUA Guidelines 2010 and 2003


0% Ejaculatory Dysfunction0% Erectile Dysfunction

No instances of de novo, sustained erectile or ejaculatory dysfunction.

^{1.} Most common adverse events reported include hematuria, dysuria, micturition urgency, pelvic pain, and urge incontinence. Most symptoms were mild to moderate in severity and resolved within two to four weeks after the procedure.

URC)LIFT® Strong Clinical Results

- Endoscopic results can be immediately confirmed post-procedure.
- Patients may experience symptom relief as early as 2 weeks post-procedure.
- UroLift® System treatment does not preclude future UroLift, TURP or laser procedures.



UR()LIFT°

L.I.F.T. Study Results Corroborate Prior Studies

206-patient L.I.F.T. IDE Study, a multi-center, randomized, blinded study. All primary and secondary endpoints were met. Patients experienced rapid symptomatic improvement, increased urinary flow rates, preserved sexual function and a significant improvement in Quality of Life.



Chin et al.: Urology 2012; McNicholas et al.: European Urology 2013; Roehrborn et al.: Journal of Urology 2013

	3 Month Change from Baseline			12 Month
	UroLift	Control	Difference	UroLift
AUASI	11.1	5.9	0.003	10.8
Qmax (ml/s)	4.28	1.98	p =0.005	4.02
QOL	2.2	1.0	p <0.001	2.4
BPHII	3.9	2.1	p < 0.001	4.0

No instances of de novo, sustained erectile or ejaculatory dysfunction



For additional information and surgical videos visit UroLift.com

Customer Service • 877.408.9628
Reimbursement Resource Center • 800.651.8247

NeoTract, Inc. is dedicated to developing innovative, minimally invasive and clinically effective devices that address unmet needs in the field of urology. Our initial focus is to improve the standard of care for patients with Benign Prostatic Hyperplasia (BPH), a broadly underserved market. Our first product is the UroLift® System, a minimally invasive device designed to treat lower urinary tract symptoms (LUTS) due to BPH.



NeoTract, Inc., 4473 Willow Road, Suite 100 Pleasanton, CA 94588 Tel: (925) 401-0700 • (877) 408-9628 Fax: (925) 401-0699 www.neotract.com

© 2014 NeoTract, Inc. All rights reserved. Printed in the USA.

MAC00034-01 Rev B 02/2014